#### 4. Simplified EU declaration of conformity

This device complies with Directive 2014/30/EU and Directive 2014/35/EU.

The full text of the EU declaration of conformity is available at the following internet address: eudeclaration.avmap.it

### 5. Safety Information

AvMap disclaims any liability deriving from an improper use or installation of the product in a way that may violate the regulations and safety. It is highly recommended that the installation of the product will be performed by a qualified maintenance technician. Consult the Installation manual for a correct installation procedure.



AvMap Srl Viale Zaccagna, 6 54033 Carrara (MS), Italy www.avmap.it support@avmap.it

www.farmnavigator.com



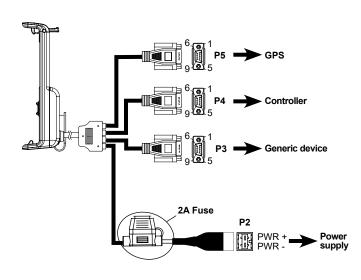
### 1. Product description

The FARMNAVIGATOR Iso Kit adds ISOBUS features to your G7 system.

#### 1.1 Content of the package

- · Powered bracket with:
- 3 x serial ports (2 x DB9 powered 12 V DC, 1 x DB9)
- 1 x power supply connector
- 1 x 14 pin connector (USB, Video IN, Ethernet compatible)
- 1 x 4 pin connector (CAN ISOBUS compatible)
- In-cab connection cable

### 2. Connections scheme

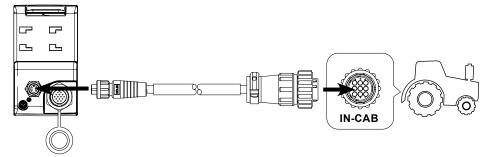


P5	P5 PIN-OUT		
PIN n°	Function		
2	GPS TX		
3	GPS RX		
4	GPS VCC		
5	GPS GND		

P4 PIN-OUT		
PIN n°	Function	
2	DEVICE 2 TX	
3	DEVICE 2 RX	
5	DEVICE 2 GND	

P3 PIN-OUT		
PIN n°	Function	
2	DEVICE 1 TX	
3	DEVICE 1 RX	
4	DEVICE 1 VCC	
5	DEVICE 1 GND	
9	EXTERNAL ALARM	

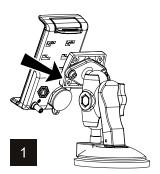
# 2.1 In-cab cable connection

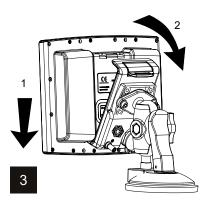


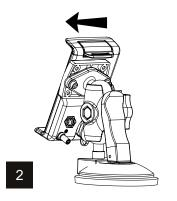
**ATTENTION:** The In-cab cable is not waterproof. Do not use outside the tractor cab.

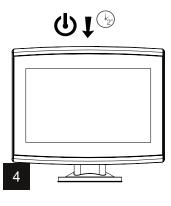
## 3. Bracket assembly

#### 3.1 To install









#### 3.2 To uninstall

